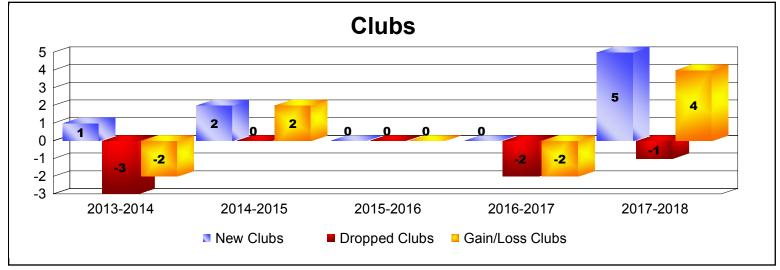
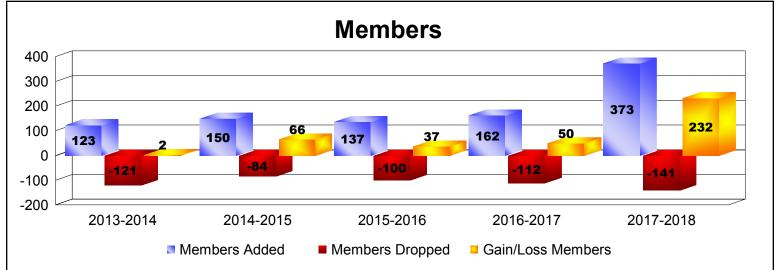
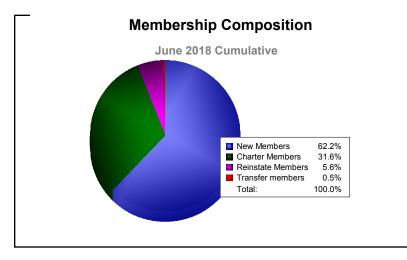
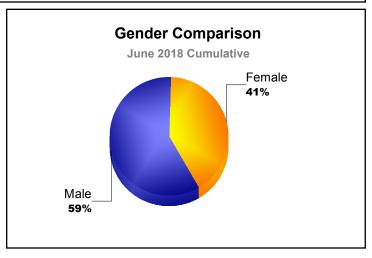
District 115CN As of June 2018 Cumulative

Year	New Clubs	Dropped Clubs	Gain/ Loss Clubs	New Members	Charter Members	Reinstate Members	Transfer Members	Total Member Added	Total Members Dropped	Gain/ Loss Members
2013-2014	1	-3	-2	95	27	1	0	123	-121	2
2014-2015	2	0	2	91	53	2	4	150	-84	66
2015-2016	0	0	0	133	0	2	2	137	-100	37
2016-2017	0	-2	-2	148	3	9	2	162	-112	50
2017-2018	5	-1	4	232	118	21	2	373	-141	232
Average	2	-1	0	140	40	7	2	189	-112	77









MBR0065 Page 1 of 1 8/27/2018 9:28:05AM